

Legal Disclaimer

THIS PRESENTATION HAS BEEN PREPARED BY VIETJET AVIATION JOINT STOCK COMPANY (THE "COMPANY") SOLELY FOR YOUR INFORMATION AND FOR USE AT THE PRESENTATION BY THE COMPANY AND HAS NOT BEEN INDEPENDENTLY VERIFIED.

THIS PRESENTATION IS BEING COMMUNICATED ONLY TO PERSONS WHO HAVE PROFESSIONAL EXPERIENCE IN MATTERS RELATING TO INVESTMENTS AND TO PERSONS TO WHOM IT MAY BE LAWFUL TO COMMUNICATE IT TO (ALL SUCH PERSONS BEING REFERRED TO AS RELEVANT PERSONS). THE DISTRIBUTION OF THIS PRESENTATION IN CERTAIN JURISDICTIONS MAY BE RESTRICTED BY LAW, AND PERSONS INTO WHOSE POSSESSION THIS PRESENTATION COMES SHOULD INFORM THEMSELVES ABOUT, AND OBSERVE ANY, SUCH RESTRICTIONS. ANY FAILURE TO COMPLY WITH THESE RESTRICTIONS MAY CONSTITUTE A VIOLATION OF LAWS OF ANY SUCH JURISDICTION. THIS PRESENTATION MAY NOT BE REPRODUCED, REDISTRIBUTED OR PASSED ON, DIRECTLY OR INDIRECTLY, TO ANY OTHER PERSON OR PUBLISHED, IN WHOLE OR IN PART, BY ANY MEDIUM OR FOR ANY PURPOSE. "PRESENTATION" MEANS THIS DOCUMENT, ANY ORAL PRESENTATION, THE QUESTION AND ANSWER SESSION AND ANY WRITTEN OR ORAL MATERIAL DISCUSSED OR DISTRIBUTED AT THE MEETING WHERE THIS PRESENTATION IS MADE. BY ATTENDING SUCH MEETING, OR BY ACCEPTING A COPY OF THIS PRESENTATION, YOU ACKNOWLEDGE AND AGREE TO BE BOUND BY THE FOLLOWING LIMITATIONS AND (1) WILL HOLD IN CONFIDENCE THE INFORMATION CONTAINED HEREIN; (2) WILL NOT DISTRIBUTE OR REPRODUCE THIS PRESENTATION, IN WHOLE OR IN PART; (3) ARE (A) OUTSIDE THE UNITED STATES, (B) ACCUSTOMED TO RECEIVING THE TYPE OF INFORMATION CONTAINED IN THIS PRESENTATION AND (C) A PERSON INTO WHOSE POSSESSION THIS PRESENTATION MAY BE LAWFULLY DELIVERED IN ACCORDANCE WITH THE LAWS OF THE JURISDICTION IN WHICH IT IS LOCATED.

THIS PRESENTATION DOES NOT CONSTITUTE A PROSPECTUS OR FORM PART OF ANY OFFER OR INVITATION TO SELL OR ISSUE, OR ANY SOLICITATION OF ANY OFFER TO PURCHASE OR SUBSCRIBE FOR, OR ANY OFFER TO UNDERWRITE OR OTHERWISE ACQUIRE ANY SHARES IN THE COMPANY OR ANY OTHER SECURITIES IN THE UNITED STATES, AUSTRALIA, CANADA, JAPAN OR ANY OTHER JURISDICTIONS, NOR SHALL THIS PRESENTATION OR ANY PART OF IT NOR THE FACT OF ITS DISTRIBUTION OR COMMUNICATION FORM THE BASIS OF, OR BE RELIED ON IN CONNECTION WITH, ANY CONTRACT, COMMITMENT OR INVESTMENT DECISION IN RELATION THERETO, NOR DOES IT CONSTITUTE A RECOMMENDATION REGARDING THE SECURITIES OF THE COMPANY. ANY DECISION TO PURCHASE SECURITIES IN ANY OFFERING OF SECURITIES OF THE COMPANY SHOULD BE MADE SOLELY ON THE BASIS OF THE INFORMATION CONTAINED IN THE PROSPECTUS DISTRIBUTED IN CONNECTION WITH ANY OFFERING OF SECURITIES OF THE COMPANY.

NO REPRESENTATION OR WARRANTY, EXPRESS OR IMPLIED, IS GIVEN AS TO THE ACCURACY, FAIRNESS OR COMPLETENESS OF THE INFORMATION OR OPINIONS CONTAINED IN THIS PRESENTATION, AND NO LIABILITY IS ACCEPTED FOR ANY SUCH INFORMATION OR OPINIONS BY THE COMPANY OR ANY OF ITS AFFILIATES, DIRECTORS, MEMBERS, OFFICERS, EMPLOYEES, AGENTS OR ADVISERS. THIS PRESENTATION CONTAINS INFORMATION ABOUT THE MARKETS IN WHICH THE COMPANY COMPETES, INCLUDING MARKET SIZE AND MARKET SIZE AND MARKET SEGMENT SIZES, MARKET SHARE INFORMATION AND INFORMATION ON THE COMPANY'S COMPETITIVE POSITION. THIS INFORMATION HAS NOT BEEN VERIFIED BY INDEPENDENT EXPERTS OR ASSEMBLED COLLECTIVELY AND IS SUBJECT TO CHANGE, AND THERE IS NO GUARANTEE THAT THE INFORMATION CONTAINED IN THIS PRESENTATION IS ACCURATE OR COMPLETE AND NOT MISLEADING. THE INFORMATION INCLUDED IN THIS PRESENTATION IS CURRENT AS OF THE DATE HEREOF AND IS SUBJECT TO UPDATING, COMPLETION, REVISION AND AMENDMENT, AND SUCH INFORMATION MAY CHANGE MATERIALLY. NO PERSON IS UNDER ANY OBLIGATION TO UPDATE OR KEEP CURRENT THE INFORMATION CONTAINED IN THE PRESENTATION, AND ANY OPINIONS EXPRESSED IN RELATION THERETO ARE SUBJECT TO CHANGE WITHOUT NOTICE. THIS PRESENTATION SHOULD NOT BE CONSTRUED AS LEGAL, TAX INVESTMENT OR OTHER ADVICE.

THIS PRESENTATION INCLUDES FORWARD-LOOKING STATEMENTS THAT REFLECT THE COMPANY'S INTENTIONS, BELIEFS OR CURRENT EXPECTATIONS. FORWARD-LOOKING STATEMENTS INVOLVE ALL MATTERS THAT ARE NOT HISTORICAL FACT.
FORWARD-LOOKING STATEMENTS CAN BE IDENTIFIED BY THE USE OF WORDS INCLUDING "MAY", "WILL", "WOULD", "SHOULD", "EXPECT", "INTEND", "ESTIMATE", "ANTICIPATE", "PROJECT", "BELIEVE", "SEEK", "PLAN", "PREDICT", "CONTINUE"
AND SIMILAR EXPRESSIONS OR THEIR NEGATIVES. SUCH STATEMENTS ARE MADE ON THE BASIS OF ASSUMPTIONS AND EXPECTATIONS WHICH, ALTHOUGH THE COMPANY BELIEVES THEM TO BE REASONABLE AT THIS TIME, MAY PROVE TO BE
ERRONEOUS. FORWARD-LOOKING STATEMENTS ARE SUBJECT TO RISKS, UNCERTAINTIES AND ASSUMPTIONS AND OTHER FACTORS THAT COULD CAUSE THE COMPANY'S ACTUAL RESULTS OF OPERATIONS, FINANCIAL CONDITION, LIQUIDITY,
PERFORMANCE, PROSPECTS OR OPPORTUNITIES, AS WELL AS THOSE OF THE MARKETS IT SERVES OR INTENDS TO SERVE, TO DIFFER MATERIALLY FROM THOSE EXPRESSED IN, OR SUGGESTED BY, THESE FORWARD-LOOKING STATEMENTS. IMPORTANT
FACTORS THAT COULD CAUSE THOSE DIFFERENCES INCLUDE, BUT ARE NOT LIMITED TO: CHANGING BUSINESS OR OTHER MARKET CONDITIONS, GENERAL ECONOMIC CONDITIONS IN VIETNAM AND ELSEWHERE, AND THE COMPANY'S ABILITY TO
RESPOND TO TRENDS IN ITS INDUSTRY. ADDITIONAL FACTORS COULD CAUSE ACTUAL RESULTS, PERFORMANCE OR ACHIEVEMENTS TO DIFFER MATERIALLY. THE COMPANY, ITS ADVISORS AND EACH OF THEIR RESPECTIVE DIRECTORS, OFFICERS,
EMPLOYEES AND ADVISORS EXPRESSLY DISCLAIM ANY OBLIGATION OR UNDERTAKING TO RELEASE ANY UPDATE OF OR REVISIONS TO ANY FORWARD-LOOKING STATEMENTS IN THIS PRESENTATION, AND ANY CHANGE IN THE COMPANY'S
EXPECTATIONS OR ANY CHANGE IN EVENTS, CONDITIONS OR CIRCUMSTANCES ON WHICH THESE FORWARD-LOOKING STATEMENTS ARE BASED, EXCEPT AS REQUIRED BY APPLICABLE LAW OR REGULATION.

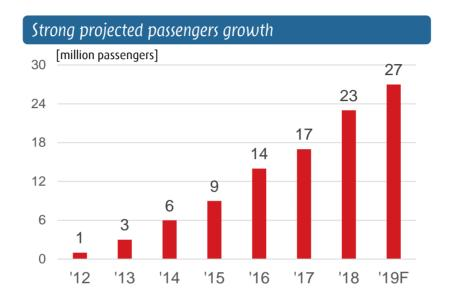
THIS PRESENTATION IS HIGHLY CONFIDENTIAL AND CONTAINS PROPRIETARY AND CONFIDENTIAL INFORMATION ABOUT THE COMPANY. THIS PRESENTATION MATERIAL IS BEING PRESENTED SOLELY FOR YOUR INFORMATION AND MAY NOT BE COPIED, REPRODUCED OR REDISTRIBUTED TO ANY OTHER PERSON IN ANY MANNER.

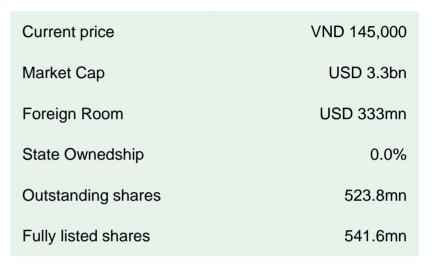
Contents Business overview Operation highlights Financial highlights **Events & Awards** İ۷ Business strategies

Business Overview

Business description

- Having commenced operations in December 2011, VietJet had grown rapidly to become the largest airline in Vietnam after only 4 years of operations. In 1H2019, Vietjet commands a domestic market share of 44% by passenger count.
- Went public in the country's then-largest IPO in Feb 2017, with market capitalization having tripled since then to reach ~USD 3.0bn
- One of the youngest and fastest growing fleets in the world, further sustained by a large order book ~200 aircraft to be delivered by 2025
- One of the most of cost efficient airlines in the world with CASK 3.9 cents, CASK ex-fuel 2.3 cents
- Load factor remains at 88.0%, amongst the high in Asia Pacific, despite aggressive growth.





Growing Fleet supported by Orderbook								
90	[# aircr	afts]						
80								77
70							64	
60						52		
50					41			
40				30			-	_
30			19					
20		10	10					
10	_5_							
0								
	'12	'13	'14	'15	'16	'17	'18	'19F

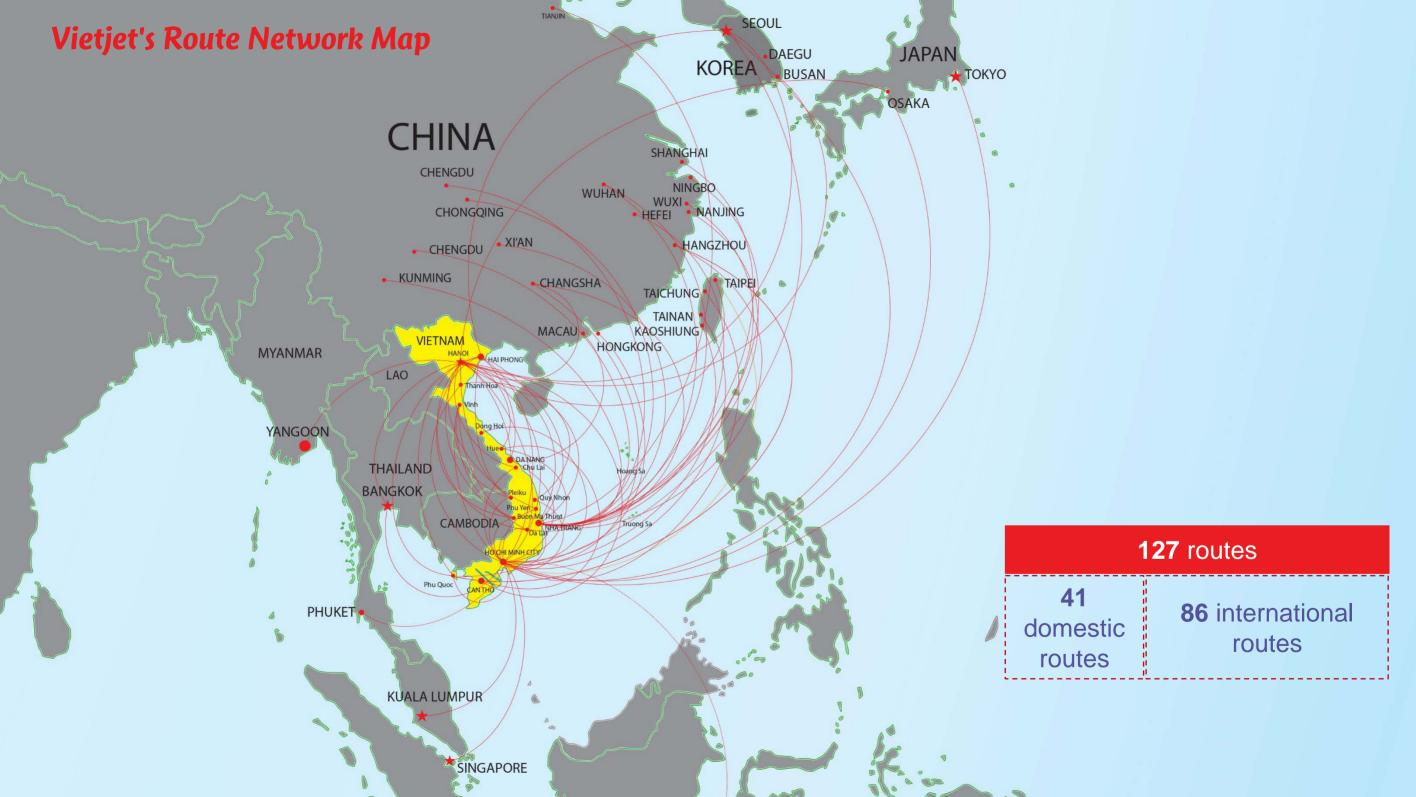
	VJC	Peers	VNI
P/E (ttm)	13.2x	24.9x	16.8x
P/B (current)	4.5x	2.8x	2.4x
ROE	38.8%	2.2%	14.7%
ROA	13.5%	0.7%	2.5%


source: VN's securities companies, stock exchanges

Q3 2019 Business Overview



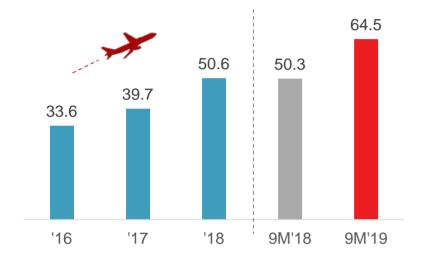
- Continue to expand international flight network, Vietjet reports its profit before tax increased by 17% in Q3
- In air transport business, the ancillary revenue contributing an important part in growth Q3, equivalent to 28.3% of the total passenger transport revenue
- Maintained a high growth in expanding new market, especially international routes. The total number of routes was 127, an increase of 24 routes year on year, mainly international ones.
- The airline has operated 34,000 safe flights, transported more than 6 million passengers
- Vietjet continues to maintain its leading market share position in the domestic Vietnam market for Q3.2019.
- Vietjet achieved an average load factor of 88% in Q1 2019.
- → YTD 9M2019, the consolidated revenue was VND38,134 billion and PBT was VND4,206 billion, including VND30,597 billion air transport revenue and VND2,864 billion profit before tax.



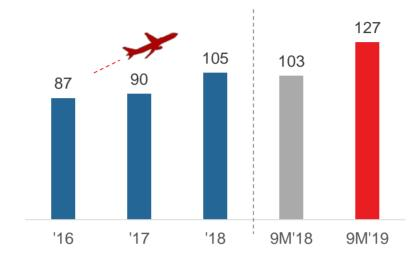


Strong Operational Performance

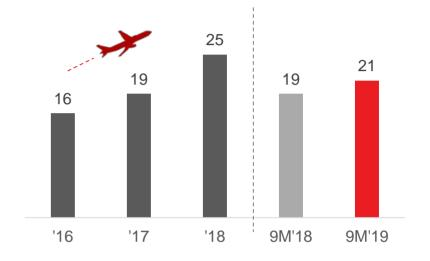
Avg. Aircrafts operating following A/C delivery



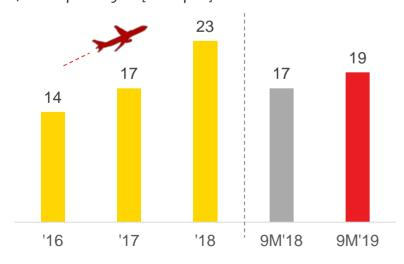
Expanding Routes



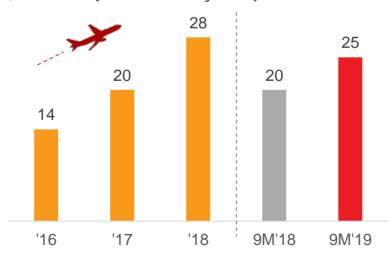
Capacity [#mn seats]



Growth passengers [#mn pax]



Growth RPK [#billion Passenger Km]



Remain high Load Factor [%]

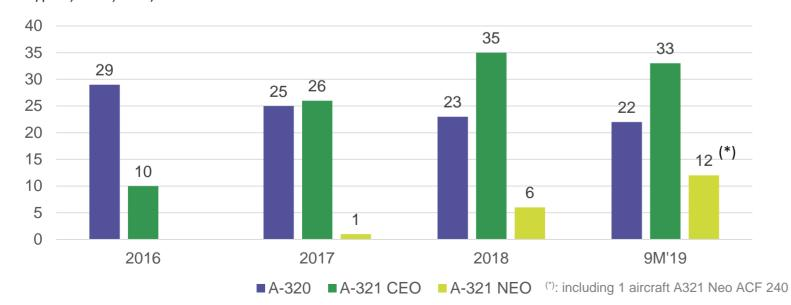


Vietjet's Young Fleet

Young, modern and fuel efficient fleet, driving lower maintenance & fuel cost in the long term




Type of AC of Vietjet Fleet







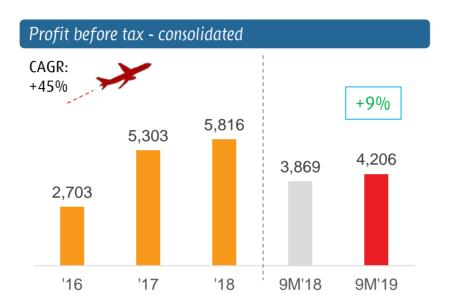


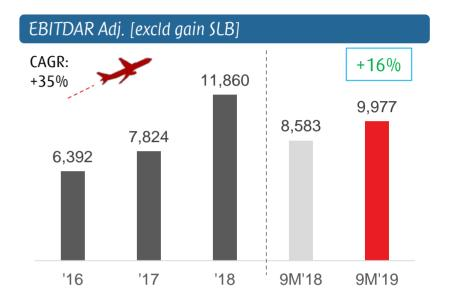
Sustainable Financial Performance

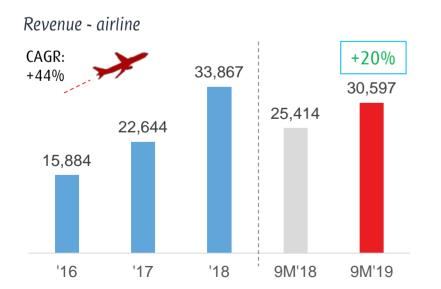
Growth in profitability

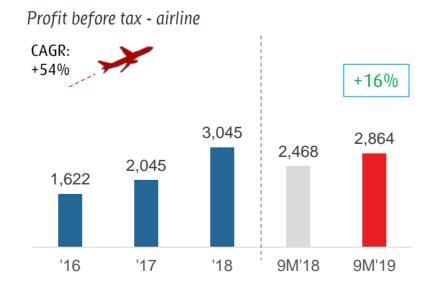
Unit: billion VND







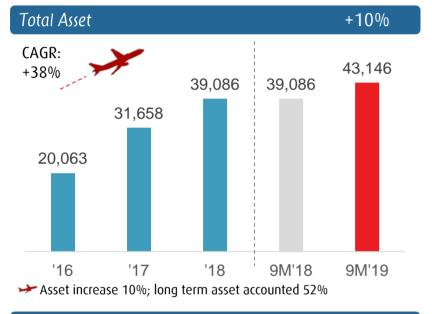


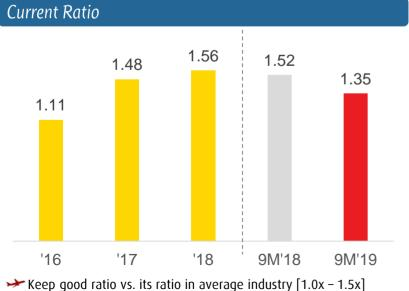


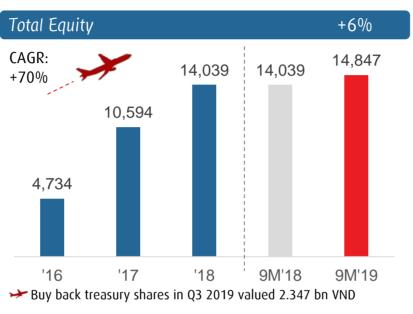


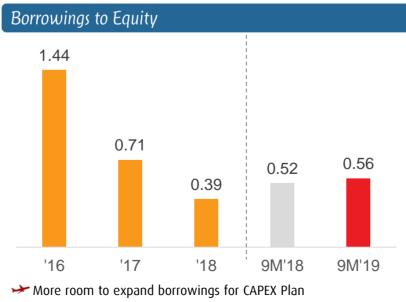
Financial Ratios

Sustainable ratios performance



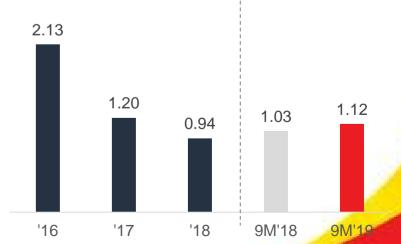






Unit: billion VND



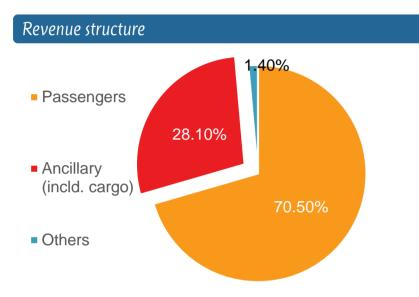


 \rightarrow Good ratio compared with average industry [2.0x – 3.0x]

(*) liabilities excluding provision

Ancillary Revenue

Rapidly growing thank to the expansion of international routes



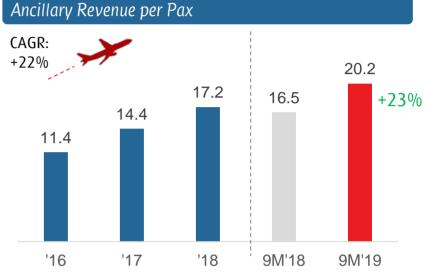
FS YTD 9M2019

- Ancillary revenue mainly includes the revenue from baggage consignment and surcharges, cargo transfer, sales revenue on aircraft (food, drinks, souvenirs) and advertising revenue.
- The proportion of ancillary revenue to the total passenger transportation revenue increased from 24.5% in 2017 to 25.4% in 2018 and to 28.1% in 9M2019.
- Average of ancillary revenue per pax increased by 23% to USD20.2 over the same period last year

Unit: billion VND



Unit: USD




Inflight sales of souvenirs, food and beverage, duty free products and advertising packages









- → President & CEO Nguyen Thi Phuong Thao was awarded Forbes' Asia's Power Businesswomen 2019
- Welcomed UK Minister of State of International Trade to visit Vietjet Aviation Academy
- Welcomed Premier of Victoria (Australia) Daniel Andrews to visit VJ Office
- Announced the cooperation agreement between Vietjet & Linfox (Australia)
- Vietjet and Laotian Ministry of Transport and Public Works signed a cooperation agreement
- → Vietjet is the only Vietnamese representative in GIC Insight 2019









- Announced operation plan of 6 routes from and to Phu Quoc, inaugurated Nha Trang - Busan (South Korea) route
- Organized a large-scale cabin crew recruitment day in Tokyo, Japan
- Operated the first A321neo ACF aircraft with 240 seats over the world
- Attended the Industry 4.0 Summit 2019
- Vietjet, Swift247, Grab signed an MoU on the comprehensive cooperation to develop solutions for super express delivery service
- → Open a new ticket office at Vietjet Plaza (HCMC) with a comprehensive service combination for customers







- Accompanied with the "I Love my Fatherland" journey 2019
- Cooperated with Orbis Flying Eye Hospital to bring light to million eyes
- Cooperated with Google to double utility for all travelers from and to Vietnam
- Accompanied with Miss Universe Vietnam 2019, Futsal HDBank National Championship 2019, Vietnam Heritage Photo Contest; South Korea's largest street art festival
- Accompanied with Lighting up the dreams, the movement against plastic waste, Let's clean up the ocean





- Honored as Forbes' 50 Best Listed Companies in Vietnam
- Honored as one of the best financial and management capacity on Vietnamese stock exchanges
- Honored as Best Company to work for in Asia 2019 at HR Asia Award
- Honored as the Best Brand in Asia by CMO Asia
- Awarded as the Fastest passenger growing airline in 2019 by Vietnam National Administration of Tourism
- Awarded Vietnam's top 50 most valuable brands in 2019
- Vietjet Thailand named Asia's Best Employer Brand 2019







- Vietjet is at BBB ranking, continued to be in the world's top 50 airlines by rating of AirFinance
- EBITDAR margin of Vietjet is at A ranking and in the top 7
- The average age of Vietjet fleet reaching AAA ranking, leading in the world airline rankings.

Top 50 by Ebitdar margin¹

